

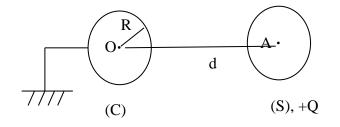
R O.

Correction of SW Nº 03 Conductors and capacitors

Exercise 1

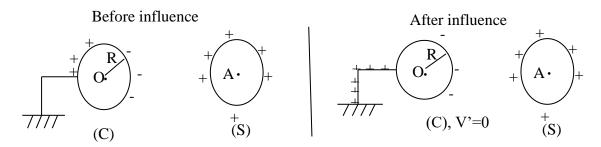
We have
$$E = \frac{\sigma}{\varepsilon_0}$$
 with $Q = \sigma \cdot S = \sigma \cdot 4\pi R^2$
so $E = \frac{\sigma}{\varepsilon_0} = \frac{Q}{4\pi\varepsilon_0 R^2}$
NA. $E = \frac{10^{-8}}{4\pi 10^{-2} \cdot (8.85 \cdot 10^{-12})} = 9 \cdot 10^3 V/M$

Exercise 2



Before influence,

Neglecting the influence of (C) on (S), let's find the charge q of (C). 7/7/7Remember that when the conductor is connected to the ground, positive charges flow towards the ground and the potential V=0.



After the influence, positive charges flow to ground and the conductor (C) will have a negative charge and zero potential. $V_C'=0$

 $V_C' = V_C + V_{S/C} = 0$

with V_C : is the potential of (C) before influence and VS/C: is the potential of (C) after influence of (S) on (C).

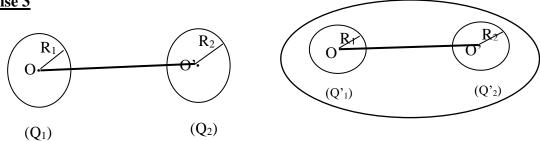
$$V_{c} = \frac{kq_{c}}{R}$$

$$V_{s/c} = \frac{kQ_{s}}{d} \text{ with } (Q_{s}=+Q)$$
So $V'_{c} = \frac{kq_{c}}{R} + \frac{kQ}{d} = 0$

$$\Rightarrow q_{c} = -\frac{QR}{d} \text{ with } d= OA$$



Exercise 3



Let's find Q1'and Q2' after influence:

By connecting the two conductors with a wire ; a single conductor is created with Q'1 and Q'2 are the charges of the two conductors.

After influence when this conductor is in electrostatic equilibrium:

- The potential is constant:
$$V'_1 = V'_2 \Rightarrow \frac{kQ'_1}{R_1} = \frac{kQ'_2}{R_2}$$
 So $\frac{Q'_1}{R_1} = \frac{Q'_2}{R_2}$

- The total charge in the formed conductor is the sum of the charges of the two conductors, since the charge carried by the wire is neglected.

$$Q'_{1}+Q'_{2}=Q_{1}+Q_{2}$$

$$\begin{cases}
\frac{Q'_{1}}{R_{1}} = \frac{Q'_{2}}{R_{2}} \\
Q'_{1}+Q'_{2} = Q_{1}+Q_{2}
\end{cases} \Rightarrow \begin{cases}
Q'_{1} = 2\frac{Q'_{2}}{3} \\
2\frac{Q'_{2}}{3}+Q'_{2} = 25
\end{cases} \text{ so } Q'_{2} = 15\mu\text{C} = Q_{2} \text{ et } Q'_{1} = 10\mu\text{C} = Q_{1}
\end{cases}$$

The charges on the two conductors have not changed, so there has been no charge displacement, as the two conductors are far apart and the charge on the wire is negligible.

Exercise 4

1.
$$C_1$$
 and C_2 in series: $\frac{1}{c_{eq}} = \frac{1}{c_1} + \frac{1}{c_2}$
 $C_{eq1} = \frac{c_1 c_2}{c_1 + c_2} \Rightarrow C_{eq1} = 2 \mu F$
 C_3 et C_4 in series: $\frac{1}{c_{eq2}} = \frac{1}{c_3} + \frac{1}{c_4}$
 $\Rightarrow C_{eq2} = \frac{c_3 c_4}{c_3 + c_4} \Rightarrow C_{eq2} = 1,33 \mu F$
 $C_1 : :: C_2 \Rightarrow C_{eq} = C_{ea1} + C_{ea2} = 3,33 \mu F \Rightarrow C_{eq} = 3,33 \mu F$

2- The voltage across the armatures of each capacitor: $Q_1 = Q_2$ (C₁ and C₂ in séries)

$$C_1 V_1 = C_2 V_2 \Rightarrow V_1 = \frac{C_2 V_2}{C_1} = 2V_2$$

 $V_1 + V_2 = 90$ volt



so

$$2V_2 + V_2 = 90 \Rightarrow 3V_2 = 90 \Rightarrow V_2 = 30 \text{ volt} \Rightarrow V_1 = 60 \text{ volt}$$

$$Q_{3=}Q_4 \quad (C_3 \text{ and } C_4 \text{ in séries})$$

$$C_3 \quad V_3 = C_4 \quad V_4 \Rightarrow V_3 = \frac{C_4 \quad V_4}{C_3} = 2V_4 \quad \Rightarrow \quad V_3 \quad + V_4 = 90 \text{ volt}$$
So
$$2V_4 \quad + V_4 = 90 \Rightarrow 3V_4 = 90 \Rightarrow V_4 = 30 \text{ volt} \Rightarrow V_3 = 60 \text{ volt}$$

3- the electrical charge carried by each capacitor.

Exercise 4

1) The capacity of the two capacitors in parallel, $C_{23} = C_2 + C_3 = 6 \text{ mF}$ and the capacity of the entire circuit:

$$\frac{1}{C_{ab}} = \frac{1}{C_1} + \frac{1}{C_{23}}$$

$$C_{eq}$$
= 2,0 m F

2) The charge on the first capacitor is the same as the charge on the whole combination, because it's the only thing to which the left wire is connected. This charge can be found from the capacity.

$$Q_{eq} = Q_1 = C_{eq} \cdot V_{eq} = 12 m C$$

There is a charge Q 1 on the opposite side of the first capacitor, which must also come from the next capacitors as they are equal to each other. Therefore,

$$Q_2 = Q_3 = (1/2) Q_1.$$

 $Q_1 = 12 m C, Q_2 = Q_3 = 6,0 m C$

2) We have $V_i = Q_i / C_i$, hence $V_l = (Q_l/C_l) = 4,0 V$

And $V_2 = V_3 = (Q_2/C_2) = 2,0 V$

4) the capacity is:

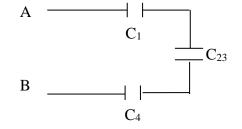
$$C = \frac{Q}{V} = \frac{Q}{Ed} \quad \text{so } C = 2.0 \ 10^{-2} F$$

5) Energie is : $E_p = \frac{1}{2}CU^2 = \frac{1}{2}.QU$ so $E_p = 18 \ 10^{-9} J$

Supplementary exercise 1:

A 1- Equivalent capacity

 $C_{23} = C_2 + C_3 = 10 + 4 = 14 \,\mu F$



University of Tlemcen Faculty of Sciences Department of Mathematics



$$\frac{1}{C_{eq}} = \frac{1}{C_1} + \frac{1}{C_{23}} + \frac{1}{C_4} = \frac{1}{2} + \frac{1}{14} + \frac{1}{7} = \frac{10}{14} \Rightarrow C_{eq} = 1,4\mu F$$

2- Charges carried by capacitors

In a series connection: $Q_{AB} = Q_{C1} = Q_{C23} = Q_{C4}$ avec $Q_{AB} = Ceq U_{AB}$ $U_{AB} = U_{C1} + U_{C23} + U_{C4}$

$$Q_{eq} = C_{eq}U \Rightarrow Q_{eq} = 1,4x12 = 16,8\mu C \text{ U}=U_{AB}=12 \text{ volt}$$

$$Q_{eq} = Q_{C_1} = Q_{C_4} = Q_{C_{23}} = 16,8\mu C$$

And $U_{23} = U_2 = U_3 \Rightarrow \frac{Q_{C_{23}}}{C_{23}} = \frac{Q_{C_2}}{C_2} = \frac{Q_{C_3}}{C_3}$

 $\Rightarrow Q_{C_2} = \frac{Q_{C_{23}} \times C_2}{C_{23}} = \frac{16,8 \times 10}{14} = 12 \mu C \text{ and } Q_{C_3} = \frac{Q_{C_{23}} \times C_3}{C_{23}} = \frac{16,8 \times 4}{14} = 4,8 \mu C$

1- Capacitors voltage

 $U_1 = \frac{Q_{C_1}}{C_1} = \frac{16,8}{2} = 8,4$ volt and $U_4 = \frac{Q_{C_4}}{C_4} = \frac{16,8}{7} = 2,4$ volt and $U_3^{c_1} = U_2^{c_2} = 12 - 8,4 - 2,4 = 1,2Volt$

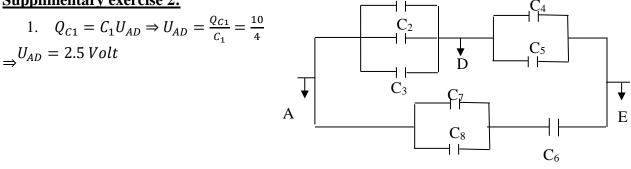
B. The capacity of capacitor $V = \int E dl = E \int_{A}^{B} dl = E d$ $C = \frac{Q}{V} = \frac{Q}{Ed}$ so $C = \frac{30x10^{-3}}{100x0.015} = 20.\ 10^{-3} F$

C. The energie is :

$$E_p = \frac{1}{2}CU^2 = \frac{1}{2}.QU$$
 so $E_p = 18 \ 10^{-9} J$

 C_1

Supplimentary exercise 2:



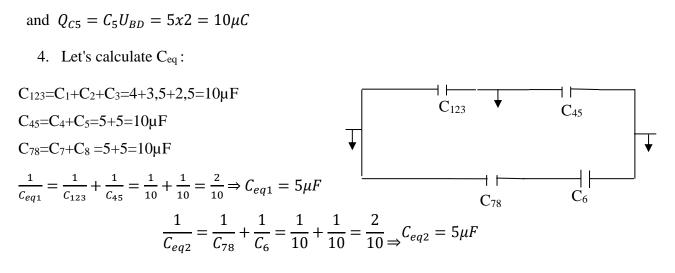
2. $Q_{C2} = C_2 U_{AD} = 3.5x2.5 = 8.75\mu c$ $Q_{C3} = C_3 U_{AD} = 2.5x2.5 = 6.25\mu c$

3.
$$U_{BD} = 2 Volt$$

 $Q_{C4} = C_4 U_{BD} = 5x2 = 10 \mu C$

University of Tlemcen Faculty of Sciences Department of Mathematics





 $C_{eq} = C_{eq1} + C_{eq2} = 5 + 5 = 10 \ \mu F$

5. Energy stored in the capacitor C₁: $E_{C1} = \frac{1}{2}C_1U_{AD}^2 = \frac{1}{2}4(2,5)^2 = 12,5\mu j$